## Market Outlook

March 23, 2020

## Market Cues

Indian markets are likely to open negative tracking global indices and SGX Nifty.

The US stocks moved mostly higher over the course of the trading day on Thursday. The major averages recovered from initial weakness to end the day in positive territory. The Dow was up by 1 per cent to 20,087 and the Nasdaq rose by 2.3 per cent to 7,151.

UK stocks rallied on Friday to extend gains from the previous session after the U.S. Federal Reserve established temporary dollar liquidity-swap lines with nine additional central banks and the Bank of England joined its European peers in suspending stress tests for 2020. The FTSE 100 rose by 2.9 percent to 5,301.

On domestic front, Indian shares rebounded on Friday after four sessions of heavy losses as governments and central banks around the world announced a raft of stimulus and support measures to deal with the coronavirus outbreak. The benchmark BSE Sensex was up by 5.8 percent to 29,916.

#### **News Analysis**

Japan's Kubota Corp to acquire 10% stake in Escorts for Rs 1,042 crore

Detailed analysis on Pg2

#### **Investor's Ready Reckoner**

Key Domestic & Global Indicators

**W** Stock Watch: Latest investment recommendations on 150+ stocks Refer Pg5 onwards

## **Top Picks**

Company	Sector	Rating	CMP (₹)	Target (₹)	Upside (%)
Hawkins Cooker	Others	Buy	3,881	6,200	59.8
KEI Industries	Miscellaneous	Buy	257	400	55.5
Amber Enterprises	Miscellaneous	Виу	1,221	1,830	49.8
Ultratech Cement	Cement	Buy	3,580	5,373	50.1

More Top Picks on Pg4

**Domestic Indices** Chg (%) (Pts) (Close) 1628 29,916 **BSE Sensex** 5.8 Nifty 5.8 482 8,745 Mid Cap 4.2 447 11,141 Small Cap 391 10,113 4 Bankex 1.5 340 23,266

Powered By

📥 Angel Broking

Service Truly Personalized

Global Indices	Chg (%)	(Pts)	(Close)
Dow Jones	1	188	20,087
Nasdaq	2.3	161	7,151
FTSE	2.9	149	5,301
Nikkei	-1	-174	16,553
Hang Seng	5.1	1096	22,805
Shanghai Com	1.6	43	2,746

Advances / Declines	BSE	NSE
Advances	1,246	1,157
Declines	1,031	719
Unchanged	148	99

Volumes (₹ Cr)	
BSE	3,239
NSE	57,640

Net Inflows (₹ Cr)	Net	Mtd	Ytd
FII	-4,700	-32,876	-22,678
*MFs	4,294	11,108	19,542

Top Gainers	Price (₹)	Chg (%)
ONGC	72	18.6
ESCORTS	675	17.7
ITI	57	18.0
GAIL	81	16.5
CADILAHC	286	16.4

Top Losers	Price (₹)	Chg (%)
PEL	685	-12.0
ASHOKLEY	44	-8.7
HERITGFOOD	185	-8.3
GET&D	73	-8.5
J&KBANK	13	-8.9
As on Mar 20, 2020		



LAUNCH OF THE YEAR

TECHNOLOGY EFFECTIVENESS **ARQ** www.angelbroking.com





## Japan's Kubota Corp to acquire 10% stake in Escorts for Rs 1,042 crore

Powered By

Kubota Corp, a Japanese global tractor and machinery manufacturer, will acquire 10 per cent equity stake in Escorts as the two companies aim to achieve global leadership by partnering in product development, manufacturing and sourcing, Escorts said in a notification to the exchanges. Escorts will issue and allot over 12.2 million equity shares through a preferential issue to Kubota at Rs 850 apiece for Rs 1,042 crore, according to its exchange filing. That's a 48.21 percent premium over Thursday's share price. Escorts will reduce an equal number of shares held by Escorts Benefit and Welfare Trust to keep the total equity capital of the company unchanged. Following the deal, Kubota will have right to nominate two non-executive board members on the board of Escorts.

Simultaneously, Escorts will acquire 40 per cent stake in Kubota Agricultural Machinery India, the marketing and sales company of Kubota in India. Kubota and Escorts have a 60:40 joint venture called Escorts Kubota India. It will continue to function in its current form. Nikhil Nanda, chairman and managing director, Escorts, said the partnership will help Escorts offer innovative solutions and maximise productivity for profitable growth. This collaboration aims at leveraging research and development strengths of Kubota to offer cutting-edge products for domestic and export markets.

## **Economic and Political News**

- Foreign exchange reserves fall \$5.35 billion; first drop in six months
- Govt approves Rs 13K-crore package to boost bulk drugs manufacture
- Cabinet nod to production-related incentives for electronics manufacturers

## **Corporate News**

- Indraprastha Gas looks to expand its physical reach to other cities
- Ashoka Buildcon arm executes concession pact with NHAI for road project
- Biocon receives EIR from USFDA for good manufacturing practice inspection
- LIC eyes sale of 25 mn individual policies, Rs 55k cr in premiums for FY20
- Japan's Kubota Corp to acquire 10% stake in Escorts for Rs 1,042 crore





## **Top Picks**

Company	Market Cap (₹ Cr)	CMP (₹)	Target (₹)	Upside (%)	Rationale
Safari Industries	917	410	807	96.8	Third largest brand play in luggage segment Increased product offerings and improving distribution network is leading to strong growth in business. Likely to post robust growth for next 3-4 years
KEI Industries	2,303	257	400	55.5	High order book execution in EPC segment, rising B2C sales and higher exports to boost the revenues and profitability
Hawkins Cooker	2,053	3,881	6,200	59.8	We forecast HCL to report healthy top-line CAGR of ~14% to `976cr over FY19-22E on the back of government initiatives, new product launches, strong brand name and wide distribution network. On the bottom-line front, we estimate ~23% CAGR to `100cr due to strong revenue and operating margin improvement
Ultratech Cement	1,03,340	3,580	5,373	50.1	Post merger of Century textile's cement division of 13.4mn TPA from H2FY20 company will have ~110mn TPA of capacity with a dominant position in West and central India. We are positive on the long term prospects of the Company given ramp up from acquired capacities and pricing discipline in the industry. Reduction in tax rate for domestic companies to 22% from 30% will improve profitability for the company.
Amber Enterprise	3,840	1,221	1,830	49.8	Market leader in the room air conditioner (RAC) outsourced manufacturing space in. It is a one-stop solutions provider for the major brands in the RAC industry and currently serves eight out of the 10 top RAC brands in India
GMM Pfaudler	3,345	2,289	3,437	50.2	Post the GMM Pfaudler (CMP INR 2542.5) Q3FY20 numbers we are introducing our FY22 EPS estimate of INR 114.5. We raise our target price to INR 2864 (25xFY22E EPS estimate)
ICICI Bank	2,23,753	346	590	70.7	Well capitalized with CAR of 18.1% which gives sufficient room to grow asset base. Faster resolution of NPA would reduce provision cost, which would help to report better ROE.
Asian Paints	1,67,462	1,746	2,118	21.3	Asian Paints (APL) is India's largest paints company. We expect APL to report healthy bottom-line CAGR of ~19% over FY2019-22E due to leadership position, strong brand, wide distribution network ( $60,000+$ dealers across the country) and improvement in operating margins (back of falling crude prices).
Bata India	15,810	1,230	1,800	46.3	We expect Bata India to report net revenue CAGR of ~11% to ~`3,974cr over FY2019-22E mainly due to increasing brand consciousness among Indian consumers, new product launches, higher number of store additions in tier II/ III cities and focus on high growth women's segment. Further, on the bottom-line front, we expect CAGR of ~20% to ₹562cr over the same period on the back of margin improvement (increasing premium product sales).

LAUNCH OF THE YEAR **ARQ** 

TECHNOLOGY EFFECTIVENESS NRQ <u>www.angelbroking.com</u>

7 BEST TRADING APP Angel Broking App MASTER BRAND 2016

## **Fundamental Call**

Company	Market Cap (₹ Cr)	CMP (₹)	Target (₹)	Upside (%)	Rationale
CCL Products	2,412	181	360	98.5	CCL is likely to maintain the strong growth trajectory over FY18-20 backed by capacity expansion and new geographical foray
LT Finance Holding	11,939	60	150	151.9	L&T Fin's new management is on track to achieve ROE of 18% by 2020 and recent capital infusion of `3000cr would support advance growth.
Inox Wind	463	21	NA	NA	We expect Inox Wind to report exponential growth in top-line and bottom-line over FY19-20E. The growth would be led by changing renewable energy industry dynamics in favor of wind energy segment viz. changes in auction regime from Feed-In-Tariff (FIT) to reverse auction regime and Government's guidance for 10GW auction in FY19 and FY20 each.
Jindal Steel & Power Limited	10,680	105	NA	NA	We expect JSPL's top line to grow at 27% CAGR over FY19-FY20 on the back of strong steel demand and capacity addition. On the bottom line front, we expect JSPL to turn in to profit by FY19 on back of strong operating margin improvement.
RBL Bank	8,720	172	NA	NA	We believe advance to grow at a healthy CAGR of 35% over FY18-20E. Below peers level ROA (1.2% FY18) to expand led by margin expansion and lower credit cost.
Shriram Transport Finance	13,208	582	NA	NA	SHTF is in the sweet spot with benefits from stronger CV volumes, NIMs unaffected by rising bond yields on the back of stronger pricing power and an enhancing ROE by 750bps over FY18- 20E, supported by decline in credit cost.





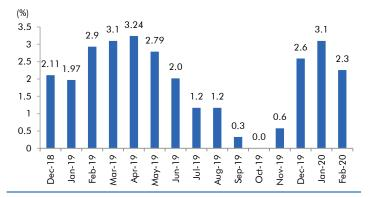


## Macro watch



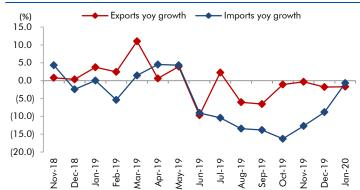
Source: CSO, Angel Research

#### **Exhibit 3: Monthly CPI inflation trends**

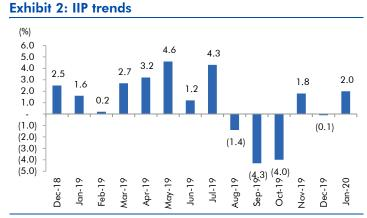


Source: MOSPI, Angel Research

#### **Exhibit 5: Exports and imports growth trends**







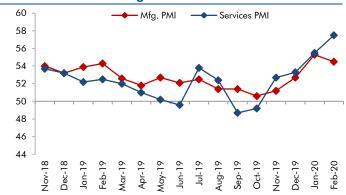
Powered By

Source: MOSPI, Angel Research

Angel Broking

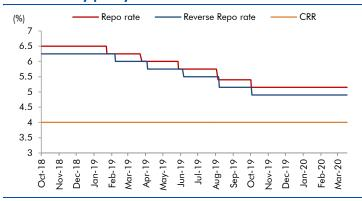
Service Truly Personalized

#### Exhibit 4: Manufacturing and services PMI



Source: Market, Angel Research; Note: Level above 50 indicates expansion

#### **Exhibit 6: Key policy rates**



Source: RBI, Angel Research

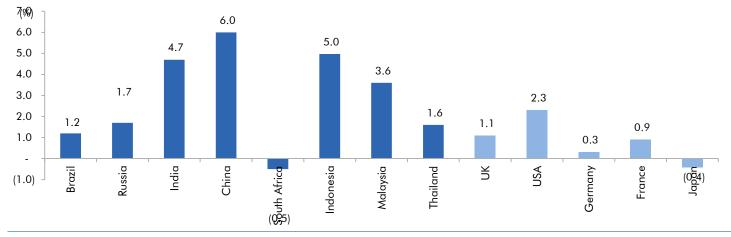
## **Global watch**

🚵 Angel Broking

Service Truly Personalized

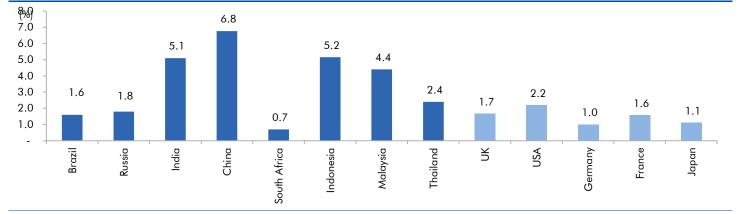
Powered By



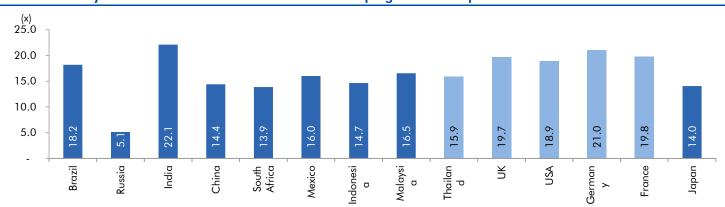


Source: Bloomberg, Angel Research

#### Exhibit 2: 2017 GDP Growth projection by IMF (%, yoy) across select developing and developed countries



Source: IMF, Angel Research



#### Exhibit 3: One year forward P-E ratio across select developing and developed countries

Source: IMF, Angel Research As of 18 March, 2020

Exhibit 4: Relative performance of indices across globe

## Angel Broking<sup>®</sup> Service Truly Personalized



				Returns (S	%)
Country	Name of index	Closing price	1M	ЗM	1YR
Brazil	Bovespa	82678	-28.3	-24.1	-17.3
Russia	Micex	2267	-27.1	-24.8	-9.1
India	Nifty	9197	-24.1	-23.7	-19.5
China	Shanghai Composite	2789	-6.5	-7.7	-9.9
South Africa	Тор 40	36444	-30.2	-28.2	-26.8
Mexico	Mexbol	36637	-18.5	-17.5	-13.3
Indonesia	LQ45	732	-23.3	-27.4	-28.6
Malaysia	KLCI	1281	-16.7	-19.9	-24.2
Thailand	SET 50	689	-32.8	-34.4	-35.9
USA	Dow Jones	23185	-20.7	-18.0	-10.5
UK	FTSE	5366	-27.8	-28.7	-26.5
Japan	Nikkei	17002	-26.7	-29.4	-21.2
Germany	DAX	9232	-33.0	-30.5	-20.8
France	CAC	4118	-32.3	-31.0	-23.9

Source: Bloomberg, Angel Research As of 18 March, 2020



## Exhibit 7: Historical Angel Top Picks/Fundamental Calls

Current Status	Target/Revised Price	Reco Price	Stocks	Top Picks/Fundamental	Date Added
Open	2,118	1,864	Asian Paints	Top Picks	11-03-2020
Open	5,373	4,481	Ultratech Cement	Top Picks	30-10-2019
Closed(25/02/2020)		1,250	Larsen Toubro	Top Picks	25-02-2020
Open	1,689	1,365	Larsen Toubro	Top Picks	29-10-2019
Open	4,732	4,332	Hawkins Cooker	Top Picks	28-01-2020
Open	4,353	3,591	Hawkins Cooker	Top Picks	13-01-2020
Hold		55	Inox Wind	Fundamental	06-06-2019
Open	127	107	Inox Wind	Top Picks	10-08-2018
Closed(08/11/2019)		6075	TTK Prestige	Top Picks	08-11-2019
Open	8,200	7,206	TTK Prestige	Top Picks	30-11-2018
Open	7,500	6,206	TTK Prestige	Top Picks	09-08-2018
Closed(07/10/2019)		460	Aurobindo Pharma	Fundamental	07-10-2019
Hold		610	Aurobindo Pharma	Fundamental	26-09-2019
Open	870	759	Aurobindo Pharma	Top Picks	07-09-2019
Open	780	603	Aurobindo Pharma	Top Picks	06-07-2018
Hold		227	RBL Bank	Top Picks	11-03-2020
Open	410	312	RBL Bank	Top Picks	31-10-2019
Open	650	500	RBL Bank	Top Picks	22-07-2019
Open	775	649	RBL Bank	Top Picks	04-04-2019
Open	690	626	RBL Bank	Top Picks	30-08-2018
Open	670	565	RBL Bank	Top Picks	06-07-2018
Closed(02/12/2019)		64	Yes Bank	Fundamental	02-12-2019
Hold		98	Yes Bank	Fundamental	18-07-2019
Hold		168	Yes Bank	Fundamental	30-04-2019
Open	280	214	Yes Bank	Top Picks	25-01-2019
Open	435	370	Yes Bank	Top Picks	27-07-2019
Open	418	348	Yes Bank	Top Picks	06-07-2018
Hold		94	Jindal Steel & Power	Fundamental	05-10-2019
Open	250	152	Jindal Steel & Power	Top Picks	24-05-2019
Open	249	135	Jindal Steel & Power	Top Picks	07-02-2019
Open	320	175	Jindal Steel & Power	Top Picks	15-11-2018
Open	350	222	Jindal Steel & Power	Top Picks	30-06-2018
Hold		987	Shriram Transport Finance Com	Top Picks	11-03-2020
Open	1410	1,047	Shriram Transport Finance Com	Top Picks	05-02-2020
Hold	1410	1,090	Shriram Transport Finance Com	Fundamental	22-01-2020
Open	1410	1,156	Shriram Transport Finance Com	Top Picks	30-10-2019
Open	1385	1,000	Shriram Transport Finance Com	Top Picks	07-08-2019
Open	1470	1,106	Shriram Transport Finance Com	Top Picks	25-05-2019
Open	1,764	1,466	Shriram Transport Finance Com	Top Picks	20-06-2018



## Exhibit 8: Historical Angel Top Picks/Fundamental Calls

Date Added	Top Picks/Fundamental	Stocks	Reco Price	Target/Revised Price	Current Status
12-03-2020	Top Picks	Bata India	1,411	1800	Open
06-02-2020	Fundamental	Bata India	1,856		Closed(06/02/2020)
03-09-2019	Fundamental	Bata India	1,538	1,865	Hold
03-08-2019	Top Picks	Bata India	1,310	1,525	Open
13-02-2019	Top Picks	Bata India	1,189	1,479	Open
03-11-2018	Top Picks	Bata India	1,008	1,243	Open
30-07-2018	Top Picks	Bata India	918	1,007	Open
23-07-2018	Top Picks	Bata India	842	955	Open
01-07-2018	Top Picks	Bata India	862	948	Open
18-06-2018	Top Picks	Bata India	779	896	Open
31-01-2020	Top Picks	Amber Enterprises	1,540	1,830	Open
09-01-2020	Fundamental	Amber Enterprises	1,209		Hold
25-09-2019	Top Picks	Amber Enterprises	901	1100	Open
16-02-2019	Top Picks	Amber Enterprises	637	910	Open
08-08-2018	Top Picks	Amber Enterprises	939	1135	Open
14-06-2018	Top Picks	Amber Enterprises	1,026	1,230	Open
07-11-2019	Top Picks	M&M	580		Closed(07/11/2019)
09-08-2019	Top Picks	M&M	550	724	Open
15-02-2019	Top Picks	M&M	626	850	Open
07-06-2018	Top Picks	M&M	918	1050	Open
04-05-2018	Top Picks	M&M	860	990	Open
22-01-2020	Fundamental	HDFC Bank	1244		Closed(22/01/2020)
20-01-2020	Fundamental	HDFC Bank	1278	1390	Hold
23-10-2019	Top Picks	HDFC Bank	1241	1390	Open
23-07-2019	Top Picks	HDFC Bank	2264	2620	Open
22-01-2019	Top Picks	HDFC Bank	2145	2500	Open
24-07-2018	Top Picks	HDFC Bank	2158	2350	Open
02-05-2018	Top Picks	HDFC Bank	1944	2315	Open
04-05-2018	Top Picks	Matrimony.com Ltd	573	1016	Closed(17/08/2018)
20-04-2018	Top Picks	Matrimony.com Ltd	781	984	Open
31-01-2020	Top Picks	Parag Milk Foods Limited	138		Closed(31/01/2020)
25-10-2019	Top Picks	Parag Milk Foods Limited	149	200	Open
07-08-2019	Top Picks	Parag Milk Foods Limited	190	306	Open
12-02-2019	Top Picks	Parag Milk Foods Limited	211	359	Open
06-11-2018	Top Picks	Parag Milk Foods Limited	256	330	Open
15-05-2018	Top Picks	Parag Milk Foods Limited	310	410	Open

**ARG** 

## Exhibit 9: Historical Angel Top Picks/Fundamental Calls

Date Added	Top Picks/Fundamental	Stocks	Reco Price	Target/Revised Price	Current Status
16-04-2018	Top Picks	Parag Milk Foods Limited	249	333	Open
29-02-2020	Top Picks	GMM Pfaudler Limited	2,528	3,437	Open
19-02-2020	Fundamental	GMM Pfaudler Limited	3,255	3,437	Hold
07-02-2020	Top Picks	GMM Pfaudler Limited	2,925	3,437	Open
04-02-2020	Fundamental	GMM Pfaudler Limited	2,979		Hold
29-01-2020	Top Picks	GMM Pfaudler Limited	2,528	2,864	Open
15-01-2020	Fundamental	GMM Pfaudler Limited	1,986		Hold
19-11-2019	Top Picks	GMM Pfaudler Limited	1688	2059	Open
23-09-2019	Top Picks	GMM Pfaudler Limited	1520	1740	Open
11-06-2019	Top Picks	GMM Pfaudler Limited	1470	1570	Open
13-03-2019	Top Picks	GMM Pfaudler Limited	1265	1400	Open
27-08-2018	Top Picks	GMM Pfaudler Limited	1,170	1,287	Open
18-08-2018	Top Picks	GMM Pfaudler Limited	1,024	1,200	Open
07-08-2018	Top Picks	GMM Pfaudler Limited	984	1,100	Open
29-06-2018	Fundamental	GMM Pfaudler Limited	932	1,020	Open
14-05-2018	Fundamental	GMM Pfaudler Limited	818	900	Open
06-04-2018	Fundamental	GMM Pfaudler Limited	712	861	Open
06-12-2019	Fundamental	Ashok Leyland	75		Closed(06/12/2019)
06-06-2019	Fundamental	Ashok Leyland	70		Hold
17-08-2018	Top Picks	Ashok Leyland	128	156	Open
07-03-2018	Fundamental	Ashok Leyland Ltd	139	163	Closed (26/04/2018)
16-12-2019	Fundamental	Greenply Industries	160		Closed(16/12/2019)
31-05-2018	Fundamental	Greenply Industries	256	364	Open
03-03-2018	Fundamental	Greenply Industries	340	395	Open
43816	Top Picks	Safari Industries	623	807	Open
27-08-2018	Top Picks	Safari Industries	974	1,071	Open
14-08-2018	Top Picks	Safari Industries	868	1,000	Open
07-08-2018	Top Picks	Safari Industries	788	870	Open
16-07-2018	Top Picks	Safari Industries	693	800	Open
16-04-2018	Top Picks	Safari Industries	651	750	Open
21-02-2018	Top Picks	Safari Industries	532	650	Open
31-05-2018	Top Picks	HSIL Ltd	348		Closed (31/05/2018)
16-02-2018	Top Picks	HSIL Ltd	433	510	Open
04-11-2019	Fundamental	Elantas Beck India Ltd.	2500		Closed(04/11/2019)
07-02-2018	Fundamental	Elantas Beck India Ltd.	2155	2500	Open

## Exhibit 10: Historical Angel Top Picks/Fundamental Calls

Current Status	Target/Revised Price	Reco Price	Stocks	Top Picks/Fundamental	Date Added
Open	590	497	ICICI Bank	Top Picks	02-03-2020
Hold	590	536	ICICI Bank	Fundamental	27-01-2020
Open	590	526	ICICI Bank	Top Picks	09-12-2019
Open	532	437	ICICI Bank	Top Picks	29-10-2019
Open	490	431	ICICI Bank	Top Picks	25-05-2019
Open	460	343	ICICI Bank	Top Picks	15-02-2019
Open	411	307	ICICI Bank	Top Picks	30-07-2018
Open	416	352	ICICI Bank	Top Picks	01-02-2018
Closed(06/03/2020)		75	Aditya Birla Capital	Fundamental	06-03-2020
Open	118	93	Aditya Birla Capital	Fundamental	06-09-2019
Open	118	89	Aditya Birla Capital	Top Picks	09-08-2019
Open	130	102	Aditya Birla Capital	Top Picks	04-06-2019
Open	218	167	Aditya Birla Capital	Top Picks	01-02-2018
Open	360	278	CCL Products	Fundamental	04-01-2018
Closed (29/01/2020)		1,449	Nilkamal Ltd	Fundamental	03-01-2018
Open	2178	1880	Nilkamal Ltd	Fundamental	03-01-2018
Closed (15/01/2018)	850	693	Capital First Ltd	Fundamental	01-01-2018
Closed	247	205	Shreyans Industries Ltd	Fundamental	30-12-2017
Closed (09/05/2018)	160		Prism Cement Ltd	Fundamental	09-05-2018
	131	118	Prism Cement Ltd	Fundamental	21-12-2017
Closed (17/01/2018)	114	92	Menon Bearings Limited	Fundamental	18-12-2017
Closed (09/02/2018)	244	188	Ruchira Papers Ltd.	Top Picks	14-12-2017
Closed(17/05/2018)		280	Century Plyboards India	Top Picks	17-05-2018
Open	400	317	Century Plyboards India	Top Picks	28-11-2017
Closed(18/06/2018)		85	LT Foods	Top Picks	19-12-2017
	96	74	LT Foods	Top Picks	06-11-2017
Closed (01/12/2017)	1277	1111	Endurance Technologies Ltd	Fundamental	16-10-2017
Closed (30/01/2020)		154	GIC Housing	Fundamental	30/01/2020
Hold		252	GIC Housing	Fundamental	06-06-2019
Open	655	533	GIC Housing	Top Picks	11-09-2017
Closed (28/01/2020)		29	Music Broadcast Limited	Fundamental	28-01-2020
Hold		58	Music Broadcast Limited	Fundamental	06-06-2019
Open	475	404	Music Broadcast Limited	Top Picks	10-10-2017
Open	434	368	Music Broadcast Limited	Top Picks	20-07-2017
Hold			L&T Finance Holding	Fundamental	
Open	210	171	L&T Finance Holding	Fundamental	03-05-2018
Closed (28/8/2017)	179	149	L&T Finance Holdings Ltd	Fundamental	07-07-2017

Angel Broking<sup>®</sup> Service Truly Personalized



## Exhibit 11: Historical Angel Top Picks/Fundamental Calls

Current Status	Target/Revised Price	Reco Price	Stocks	Top Picks/Fundamental	Date Added
Closed (1/3/2018)	564	478	Syngene International	Fundamental	06-07-2017
Closed(28/01/2020)		7,065	Maruti	Top Picks	28-01-2020
Open	7,783	5558	Maruti	Top Picks	30-07-2019
Open	8,552	6705	Maruti	Top Picks	29-10-2018
Open	10820	9315	Maruti	Top Picks	27-07-2017
Closed (12/03/2018)	100	127	Karur Vysya Bank	Top Picks	05-06-2017
Open	658	517	KEI Industries	Top Picks	21-01-2020
Hold		542	KEI Industries	Fundamental	13-11-2019
Open	556	464	KEI Industries	Top Picks	07-08-2019
Open	486	349	KEI Industries	Top Picks	12-02-2019
Open	589	481	KEI Industries	Top Picks	23-05-2018
Open	508	433	KEI Industries	Top Picks	21-05-2018
Open	486	400	KEI Industries	Top Picks	25-01-2018
Open	207	167	KEI Industries	Top Picks	04-01-2017
Closed (31/05/2018)		1978	Alkem Lab	Top Picks	31-05-2018
Open	2441	1700	Alkem Lab	Top Picks	01-12-2016
Closed (18/02/2018)	534	267	Asian Granito	Top Picks	17-10-2016
Closed (17/05/2018)		460	TV Today Network	Top Picks	17-05-2018
Open	603	297	TV Today Network	Top Picks	04-08-2016
Closed(30/01/2019)		162	DHFL	Fundamental	30-01-2019
Open	720	189	DHFL	Top Picks	05-04-2016
Closed(25/06/2018)		207	Navkar Corporation	Top Picks	25-06-2018
Open	265	207	Navkar Corporation	Top Picks	05-01-2016
Closed(09/12/2019)		813	Blue Star	Top Picks	09-12-2019
Open	867	357	Blue Star	Top Picks	08-12-2015
Closed(28/01/2020)		229	Siyaram Silk Mills	Fundamental	29-01-2020
Hold		337	Siyaram Silk Mills	Fundamental	06-06-2019
Open	851	186	Siyaram Silk Mills	Top Picks	30-10-2015

Research Team Tel: 022 - 39357800

E-mail: research@angelbroking.com

Angel Broking

Service Truly Personalized

Website: www.angelbroking.com

Powered By

#### **DISCLAIMER:**

Angel Broking Limited (hereinafter referred to as "Angel") is a registered Member of National Stock Exchange of India Limited, Bombay Stock Exchange Limited, Metropolitan Stock Exchange Limited, Multi Commodity Exchange of India Ltd and National Commodity & Derivatives Exchange Ltd It is also registered as a Depository Participant with CDSL and Portfolio Manager and Investment Adviser with SEBI. It also has registration with AMFI as a Mutual Fund Distributor. Angel Broking Limited is a registered entity with SEBI for Research Analyst in terms of SEBI (Research Analyst) Regulations, 2014 vide registration number INH000000164. Angel or its associates has not been debarred/ suspended by SEBI or any other regulatory authority for accessing /dealing in securities Market. Angel or its associates/analyst has not received any compensation / managed or co-managed public offering of securities of the company covered by Analyst during the past twelve months.

This document is solely for the personal information of the recipient, and must not be singularly used as the basis of any investment decision. Nothing in this document should be construed as investment or financial advice. Each recipient of this document should make such investigations as they deem necessary to arrive at an independent evaluation of an investment in the securities of the companies referred to in this document (including the merits and risks involved), and should consult their own advisors to determine the merits and risks of such an investment.

Reports based on technical and derivative analysis center on studying charts of a stock's price movement, outstanding positions and trading volume, as opposed to focusing on a company's fundamentals and, as such, may not match with a report on a company's fundamentals. Investors are advised to refer the Fundamental and Technical Research Reports available on our website to evaluate the contrary view, if any

The information in this document has been printed on the basis of publicly available information, internal data and other reliable sources believed to be true, but we do not represent that it is accurate or complete and it should not be relied on as such, as this document is for general guidance only. Angel Broking Limited or any of its affiliates/ group companies shall not be in any way responsible for any loss or damage that may arise to any person from any inadvertent error in the information contained in this report. Angel Broking Limited has not independently verified all the information contained within this document. Accordingly, we cannot testify, nor make any representation or warranty, express or implied, to the accuracy, contents or data contained within this document. While Angel Broking Limited endeavors to update on a reasonable basis the information discussed in this material, there may be regulatory, compliance, or other reasons that prevent us from doing so.

This document is being supplied to you solely for your information, and its contents, information or data may not be reproduced, redistributed or passed on, directly or indirectly.

Neither Angel Broking Limited, nor its directors, employees or affiliates shall be liable for any loss or damage that may arise from or in connection with the use of this information.